EGD.2T.304.CYM





Image for illustrative purpose only

Summary

Request a quote

Catalan	
Catalog	
Number of contacts Low Voltage	4
Wire Size/AWG	20 - 18
Gender	Standard
Socket / Receptacle	Socket / Receptacle - Fixed Panel Front Mounted
Locking system	Push-pull
Jacket cable outside diameter [mm]	1.00 - 12.60 mm
Size	2T
Series	T - Small Outdoor keyed

Technical details

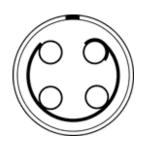
Electrical Configuration

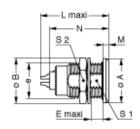
_	
Number of contacts Low Voltage	4
Contact Termination Low voltage	Crimp
R (max)	3.6 mOhm
Insert configuration value	T.304 - 4 Low Voltage
Insulator	Y: PEEK for crimp contacts
Rated current	15 A
Vtest (contact-contact)	3.2 kV (DC)
Vtest (contact-shell)	3.2 kV (DC)
Contact retention	40 N
Max. Conductor	1 mm^2 (AWG 18)
Min. Conductor	0.5 mm^2 (AWG 20)
Bucket Dia.	1.4 mm (0.055in)
Contact Dia.	1.3 mm (0.051in)
Wire Size/AWG	20 - 18
Gender	Standard
Form & Material	
Shell style / Model id	EG - Fixed receptacle, nut fixing
Socket / Receptacle	Fixed Panel Front Mounted
Housing material	Brass (chrome plated [SAE AMS 2460]) shell and collet nut, nickel plated [SAE AMS QQ N 290] brass latch sleeve and mid pieces
Locking system	Push-pull
Keying	D: 2 keys (gamma=95, plug: male contacts, receptacle: female contacts)
Colour	Grey

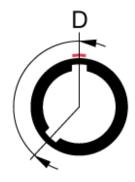
Environment

Technical domain	Energy and Industrial, Test and Measurement			
Environmental sealing (IP rating)	IP68			
Endurance	>3000 mating cycles			
Temperature range	-55°C / $+200$ °C (max. temperature valid for short periods of use.)			
Climatical Category	50/175/21			
Humidity (max)	<=95% [at 60 deg C /140 F]			
Resistance to vibration	15 g [10 Hz - 2000 Hz]			
Shock Resistance	100 g [6 ms]			
Salt Spray Corrosion	>1000 hr			
Cable fixation				
Jacket cable outside diameter [mm]	1.00 - 12.60 mm			

Drawings







Dimensions

	A	В	е	E	L	M	N	S1	S2
mm.	18.5	19.6	M15x1.0	7.5	26.5	1.8	24.6	13.5	17
in.	0.73	0.77		0.3	1.04	0.07	0.97	0.53	0.67

Recommended By Lemo

Accessories

Replacement contact	EGG.2B.665.ZZM
Compatible cap	BRE.2T.200.CAZ
Tools	
Positionner	DCE.91.132.BVM
Extraction tool	DCC.13.15B.LAG
Crimp tool	DPC.91.701.V

Cables

Cable PartNumber	Material	Colour	Cable image
CMN.04.T20.053PGZE		grey	>
CMN.04.T20.053PNZE			> ——€
CMN.04.T20.053QGZE	TPR (medical)	Grey	>— €
CMN.04.T22.047QGC	TPR	Grey	
CMN.04.T22.048QGZE	TPR (medical)	Grey	→
CMN.04.T28.031PGCE	PVC	GREY	>
CMN.04.T28.031PGZE		grey	>€
CMN.04.T28.031PNCE	PVC	Black	
CMN.04.T28.031PNZE			> ——€
CMN.04.T28.031QGC	TPR	Grey	
140240	PVC	Black	
140250	PVC	Grey	>
240500	PVC	Grey	
240750	PVC	Grey	
40080	PVC	Black	
40086	PVC	Blue	
40140	PVC	Black	
40240	PTFE	White	>
40260	PVC	Black	
4041	PVC	Grey	€
4050	PVC	Black	
4080	PVC	Grey	
417920	PVC	Grey	
4220	PVC	Black	
4221	PVC	Black	
4260	PTFE	White	≥
4280	PVC	Black	
80080	PVC	Grey	
80082	PVC	Red	
80084	PVC	Black	
CTR.75.030.121870G	PVC	Grey	→

$\underline{https://www.lemo.com/int_en/solutions/originals/t-outdoor-keyed/egd-2t-304-cym.html}$

LEMO products and services are provided "as is". LEMO makes no warranties or representations with regard to LEMO product & services or use of them, express, implied or statutory, including for accuracy, completeness, or security. The user is fully responsible for his products and applications using LEMC components.