FGN.MM.304.XLCT





Summary

Request a quot	e
----------------	---

Catalog

See video assembly instructions

See video assembly ilistractions	
Low Voltage	4
Wire Size/AWG	32 - 28
Gender	Standard
Plug	Plug - Straight
Locking system	Ratchet
Jacket cable outside diameter [mm]	2.80 - 5.60 mm
Size	MM
Matching parts	EGN.MM.304.XLM
Series	M - Rugged Ratchet coupling

Technical details


Electrical Configuration

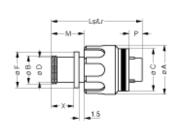
Contact Termination Low voltage	Crimp
R (max)	8.7 mOhm
Insert configuration value	MM.304 - 4 Low Voltage
Insulator	L: PEEK
Rated current	2 Amps
Contact retention	12 N
Contact Type	Crimp
Max. Conductor	0.09 mm^2 (AWG 28)
Min. Conductor	0.035 mm^2 (AWG 32)
Bucket Dia.	0.45 mm (0.018in)
Contact Dia.	0.5 mm (0.02in)
Low Voltage	4
Wire Size/AWG	32 - 28
Gender	Standard
Form & Material	
Shell style / Model id	FG - Straight plug with arctic grip and mold stop
Plug	Straight
Housing material	Aluminium (nickel plated [SAE AMS QQ N 290], anthracite color) shell and nut, other pieces bronze/brass
Locking system	Ratchet
Keying	3 keys (beta=165, gamma=30, plug: male contacts, receptacle: female contacts)
Weight	4.5 g

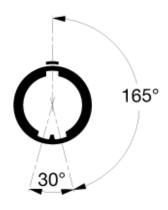
Environment

Technical domain	Motorsport, Security and Defence, Transportation, Aerospace and UAV				
Environmental protection (IP rating)					
Minimal temperature	-20°C / +200°C				
EMI Shielding EIA 364-66A	>= 80 dB (1 GHz), >=70 dB (3 GHz), >= 58 dB (6 GHz) >= 40 dB (10 GHz)				
Gunfire vibration	25 Hz - 2000 Hz, 3 axis (Apache helicopter)				
Humidity (max)	21 days at 95%				
Lighting strike EIA 364-76	10K amps - 6 times				
Shock Resistance	300 g [3 ms]				
Thermal shock	5 cycles: -65°C to +150°C				
Vibration-Random	37.8 g rms - 3 axes, 4 hr amb [50 Hz - 2000 Hz]				
Vibration-Sine	30 g, 3 axes, 12 hr [10 Hz - 2000 Hz]				
Salt Spray Corrosion	max. 48 hr				
Cable fixation					
Cable termination protection	For overmolding				
Fixation type	T type cable adapter				
Jacket cable outside diameter [mm]	2.80 - 5.60 mm				

Drawings







Dimensions

	A	В	C	D	F	Ls	Lr	M	P	X
mm.	12	6.4	10.7	5.6	7.8	24.3	24.3	8.8	5.5	5.8
in.	0.47	0.25	0.42	0.22	0.31	0.96	0.96	0.35	0.22	0.23

$\underline{https://www.lemo.com/int_en/solutions/optima/m-ratchet-coupling/fgn-mm-304-xlct.html}$

LEMO products and services are provided "as is". LEMO makes no warranties or representations with regard to LEMO product & services or use of them, express, implied or statutory, including for accuracy, completeness, or security. The user is fully responsible for his products and applications using LEMO components.